

# The Replication Crisis in Empirical Science: Implications for Human Subject Research in Mixed Reality

#### J. Edward Swan II, Mohammed Safayet Arefin

Mississippi State University

Monday, 9 November 2020

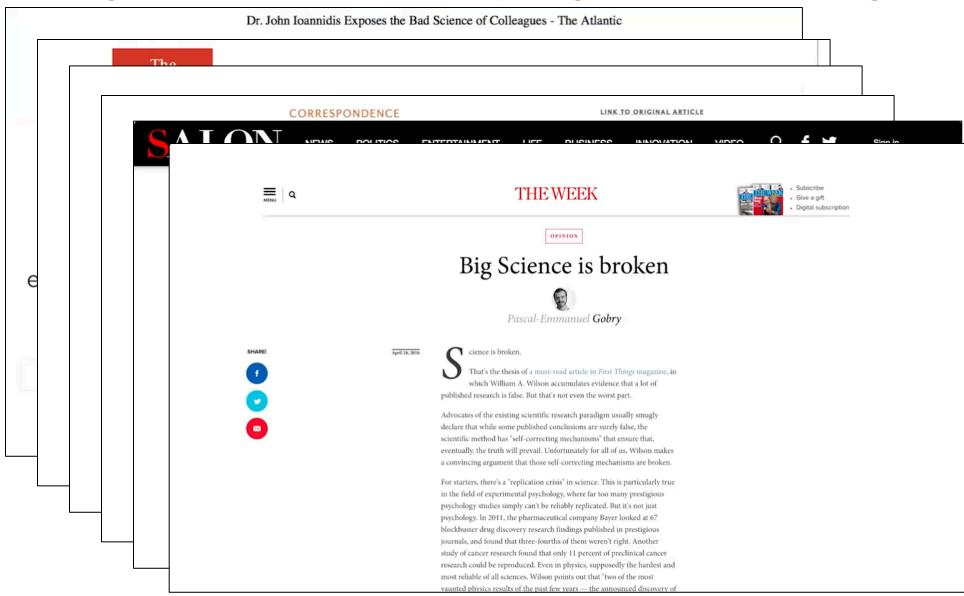
#### **Outline**

- The Replication Crisis
- Reproducibility and Inferential Statistics
  - Hypothesis Testing
  - Power, Effect Size, p-value
- Reproducibility Project: Psychology
- What Does it Mean?
- What Should We Do?
- The Replication Crisis in Other Fields

# **The Replication Crisis**

- The Replication Crisis
- Reproducibility and Inferential Statistics
  - Hypothesis Testing
  - Power, Effect Size, p-value
- Reproducibility Project: Psychology
- What Does it Mean?
- What Should We Do?
- The Replication Crisis in Other Fields

# The Replication Crisis (Reproducibility Crisis)



#### The Problem

- Failure to replicate many published findings, even textbook findings
- Research biases
  - Publication bias: only significant ( $p \le 0.05$ ) results published
  - Selection bias: only significant results selected for analysis
  - Reporting bias: only significant results reported in paper
- Replication studies rarely funded, rarely published
  - Little incentive to do them
  - Therefore, most conducted studies are exploratory in nature

#### **Evidence**

- Cancer Biology
  - 2011 Analysis: 95% of cancer drugs fail in clinical trials
  - Led to replication studies on drug effectiveness (2011–2012)
- In other fields, additional replication studies followed

Sponsor	<b>%Replicated</b>	<b>Number Replicated</b>
Bayer	21%	14/67
Amgen	11%	6/53
National Institute for Neurological Disorders and Stroke	8%	1/12
ALS Therapy Development Institute	0%	0/47
Reproducibility Project: Psychology	36%	35/97

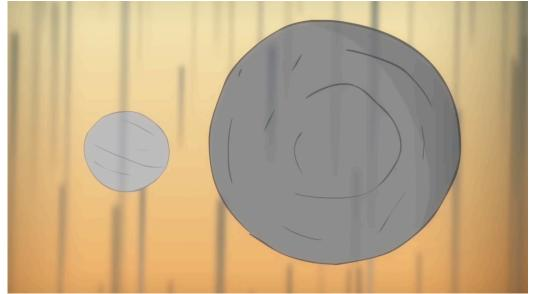
#### **Evidence**

- Replication studies conducted in biomedicine, psychology
- Survey data, based on question:
  - "Have you failed to reproduce somebody else's experiment?"

Field	% Yes
Chemistry	87%
Biology	77%
Physics / Engineering	69%
Medicine	67%
Earth / Environment	64%
Other	62%
· · · · · · · · · · · · · · · · · · ·	

# The Importance of Replication





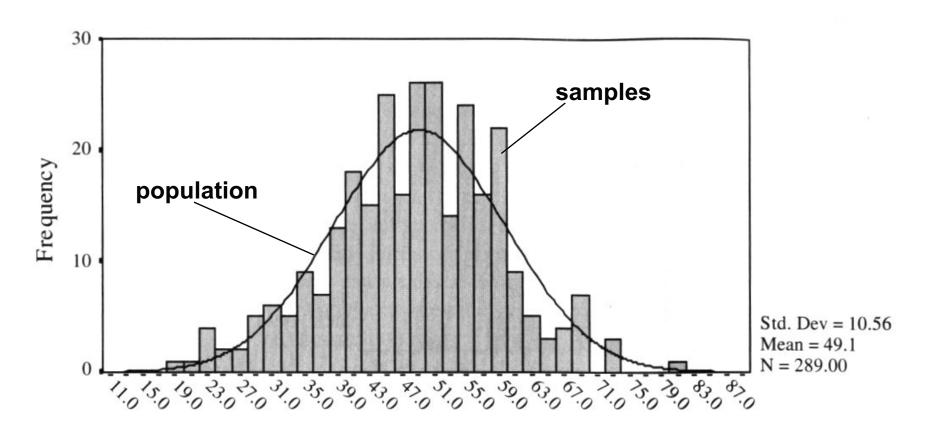


# Reproducibility and Inferential Statistics

- The Replication Crisis
- Reproducibility and Inferential Statistics
  - Hypothesis Testing
  - Power, Effect Size, p-value
- Reproducibility Project: Psychology
- What Does it Mean?
- What Should We Do?
- The Replication Crisis in Other Fields

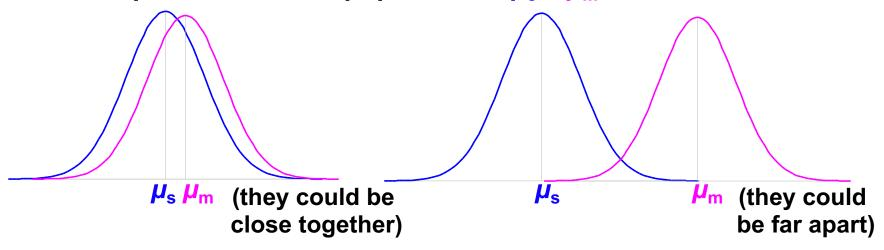
## **Hypothesis Testing**

 Goal is to infer population characteristics from sample characteristics

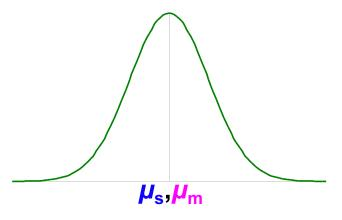


#### What Are the Possible Alternatives?

- Let time to navigate be  $\mu_s$ : stereo time;  $\mu_m$ : mono time
  - Perhaps there are two populations:  $\mu_s \mu_m = d$



- Perhaps there is one population:  $\mu_s - \mu_m = 0$ 



#### **Hypothesis Testing Procedure**

- 1. Develop testable hypothesis  $H_1$ :  $\mu_s \mu_m = d$ 
  - (E.g., subjects faster under stereo viewing)
- 2. Develop null hypothesis  $H_0$ :  $\mu_s \mu_m = 0$ 
  - Logical opposite of testable hypothesis
- 3. Construct sampling distribution assuming  $H_0$  is true.
- 4. Run an experiment and collect samples; yielding sampling statistic *X*.
  - (E.g., measure subjects under stereo and mono conditions)
- 5. Referring to sampling distribution, calculate conditional probability of seeing X given  $H_0$ :  $p(X \mid H_0)$ .
  - If probability is low ( $p \le 0.05$ ), we are unlikely to see X when  $H_0$  is true. We reject  $H_0$ , and embrace  $H_1$ .
  - If probability is not low (p > 0.05), we are likely to see X when  $H_0$  is true. We do not reject  $H_0$ .

#### **Example 1: VE Navigation with Stereo Viewing**

- 1. Hypothesis  $H_1$ :  $\mu_s \mu_m = d$ 
  - Subjects faster under stereo viewing.
- 2. Null hypothesis  $H_0$ :  $\mu_s \mu_m = 0$ 
  - Subjects same speed whether stereo or mono viewing.
- 3. Constructed sampling distribution assuming  $H_0$  is true.
- 4. Ran an experiment and collected samples:
  - 32 participants, collected 128 samples
  - $-X_s = 36.431 \text{ sec}; X_m = 34.449 \text{ sec}; X_s X_m = 1.983 \text{ sec}$
- 5. Calculated conditional probability of seeing 1.983 sec given  $H_0$ :  $p(1.983 \text{ sec} \mid H_0) = 0.445$ .
  - p = 0.445 not low, we are likely to see 1.983 sec when  $H_0$  is true. We do not reject  $H_0$ .
  - This experiment did not tell us that subjects were faster under stereo viewing.

# **Example 2: Effect of Intensity on AR Occluded Layer Perception**

- 1. Hypothesis  $H_1$ :  $\mu_c \mu_d = d$ 
  - Tested constant and decreasing intensity. Subjects faster under decreasing intensity.
- 2. Null hypothesis  $H_0$ :  $\mu_c \mu_d = 0$ 
  - Subjects same speed whether constant or decreasing intensity.
- 3. Constructed sampling distribution assuming  $H_0$  is true.
- 4. Ran an experiment and collected samples:
  - 8 participants, collected 1728 samples
  - $-X_c = 2592.4 \text{ msec}$ ;  $X_d = 2339.9 \text{ msec}$ ;  $X_c X_d = 252.5 \text{ msec}$
- 5. Calculated conditional probability of seeing 252.5 msec given  $H_0$ :  $p(252.5 \text{ msec} \mid H_0) = 0.008$ .
  - -p = 0.008 is low ( $p \le 0.01$ ); we are unlikely to see 252.5 msec when  $H_0$  is true. We reject  $H_0$ , and embrace  $H_1$ .
  - This experiment suggests that subjects are faster under decreasing intensity.

#### Some Considerations...

- The conditional probability  $p(X \mid H_0)$ 
  - Much of statistics involves how to calculate this probability; source of most of statistic's complexity
  - Logic of hypothesis testing the same regardless of how  $p(X \mid H_0)$  is calculated
  - If you can calculate  $p(X | H_0)$ , you can test a hypothesis
- The null hypothesis H<sub>0</sub>
  - $-H_0$  usually in form  $f(\mu_1, \mu_2, ...) = 0$
  - Gives hypothesis testing a double-negative logic: assume  $H_0$  as the opposite of  $H_1$ , then reject  $H_0$
  - Philosophy is that can never prove f = 0, because 0 is point value in domain of real numbers
  - $H_1$  usually in form  $f(\mu_1, \mu_2, ...) \neq 0$ ; we don't know what value it will take, but main interest is that it is not 0

#### When We Reject $H_0$

- Calculate  $\alpha = p(X \mid H_0)$ , when do we reject  $H_0$ ?
  - In science generally,  $\alpha = 0.05$
  - But, just a social convention
- What can we say when we reject  $H_0$  at  $\alpha = 0.008$ ?
  - "If  $H_0$  is true, there is only an 0.008 probability of getting our results, and this is unlikely."
    - Correct!
  - "There is only a 0.008 probability that our result is in error."
    - Wrong, this statement refers to  $p(H_0)$ , but that's not what we calculated.
  - "There is only a 0.008 probability that  $H_0$  could have been true in this experiment."
    - Wrong, this statement refers to  $p(H_0 | X)$ , but that's not what we calculated.

#### When We Don't Reject H<sub>0</sub>

- What can we say when we don't reject  $H_0$  at  $\alpha = 0.445$ ?
  - "We have proved that  $H_0$  is true."
  - "Our experiment indicates that  $H_0$  is true."
    - Wrong, hypothesis testing cannot prove  $H_0$ :  $f(\mu_1, \mu_2, ...) = 0$ .
- Statisticians do not agree on what failing to reject H<sub>0</sub> means.
  - Conservative viewpoint (Fisher):
    - We must suspend judgment, and cannot say anything about the truth of  $H_0$ .
  - Alternative viewpoint (Neyman & Pearson):
    - We can accept  $H_0$  if we have sufficient experimental power, and therefore a low probability of type II error.

#### **Probabilistic Reasoning**

- If hypothesis testing was absolute:
  - If  $H_0$  is true, then X cannot occur...however, X has occurred...therefore  $H_0$  is false.
  - e.g.: If a person is a Martian, then they are not a member of Congress (true)...this person is a member of Congress...therefore they are not a Martian. (correct result)
  - e.g.: If a person is an American, then they are not a member of Congress (false)...this person is a member of Congress...therefore they are not an American. (incorrect result, but correct logical reasoning)

p	q	$p \rightarrow q$	q  ightarrow q		
T	Т	T	Т	$p \rightarrow q$	7
T	F	F	F	$\neg q$	modus tollens
F	Т	T	T	$\rightarrow \neg p$	
F	F	T	Т		

#### **Probabilistic Reasoning**

- However, hypothesis testing is probabilistic:
  - If  $H_0$  is true, then X is highly unlikely...however, X has occurred...therefore  $H_0$  is highly unlikely.
  - e.g.: If a person is an American, then they are probably not a member of Congress (true, right?)...this person is a member of Congress...therefore they are probably not an American.

(incorrect result, but correct hypothesis testing reasoning)

p	q	$p \rightarrow q$	abla q  ightarrow  abla p		
T	Т	T	Т	$p \rightarrow q$	
T	F	F	F	¬q	dus Iens
F	T	T	T	$\rightarrow \neg p$	
F	F	T	Т		

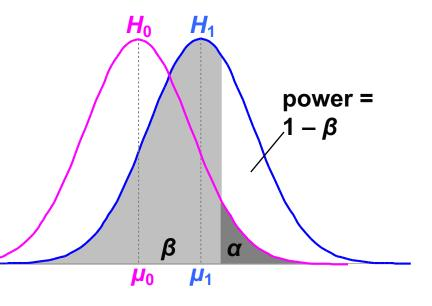
# Reproducibility and Inferential Statistics

- The Replication Crisis
- Reproducibility and Inferential Statistics
  - Hypothesis Testing
  - Power, Effect Size, p-value
- Reproducibility Project: Psychology
- What Does it Mean?
- What Should We Do?
- The Replication Crisis in Other Fields

#### Interpreting $\alpha$ , $\beta$ , and Power

		Decision	
		Reject H <sub>0</sub>	Don't reject H <sub>0</sub>
True state	H <sub>0</sub> false	a result! $p = 1 - \beta = power$	type II error $p = \beta$
of the world	H <sub>0</sub> true	type I error $p = \alpha$	argue $H_0$ ? $p = 1 - \alpha$

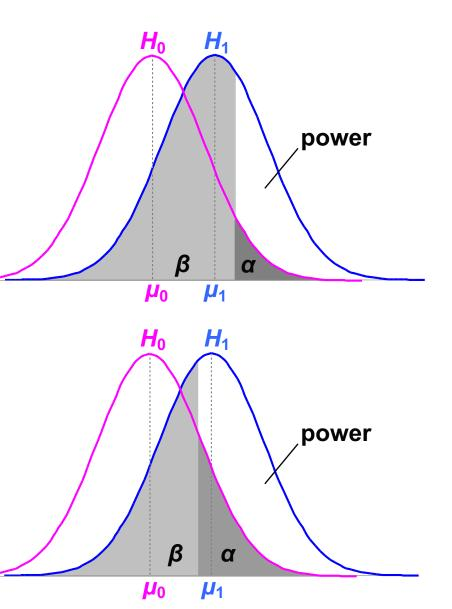
- If  $H_0$  is true:
  - α is probability we make a type I error: we think we have a result, but we are wrong
- If H<sub>1</sub> is true:
  - β is probability we make a type II error: a result was there, but we missed it
  - Power is a more common term than  $\beta$



## Increasing Power by Increasing α

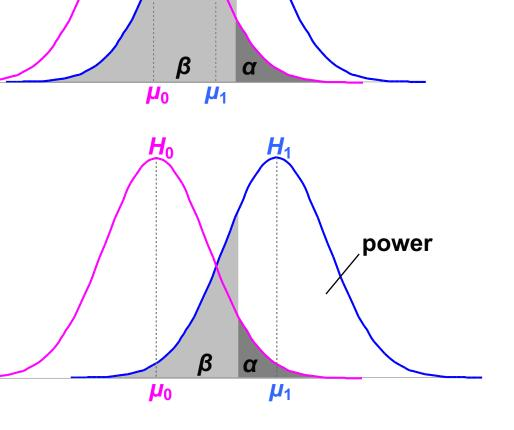
• Illustrates α / power tradeoff

- Increasing  $\alpha$ :
  - Increases power
  - Decreases type II error
  - Increases type I error
- Decreasing α:
  - Decreases power
  - Increases type II error
  - Decreases type I error



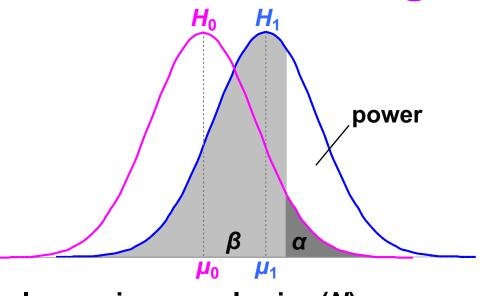
# Increasing Power by Measuring a Bigger Effect

- If the effect size is large:
  - Power increases
  - Type II error decreases
  - α and type I error staythe same
- Unsurprisingly, large effects are easier to detect than small effects

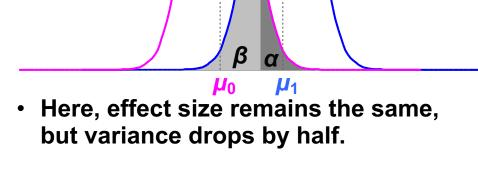


power

# **Increasing Power by Collecting More Data**

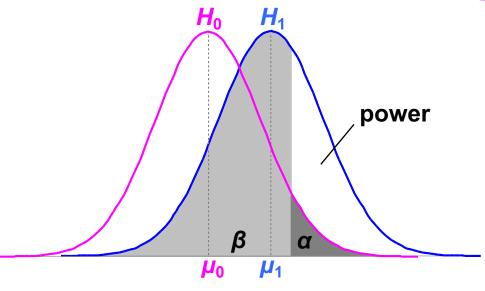


- Increasing sample size (N):
  - Decreases variance
  - Increases power
  - Decreases type II error
  - α and type I error stay the same
- There are techniques that give the value of N required for a certain power level.

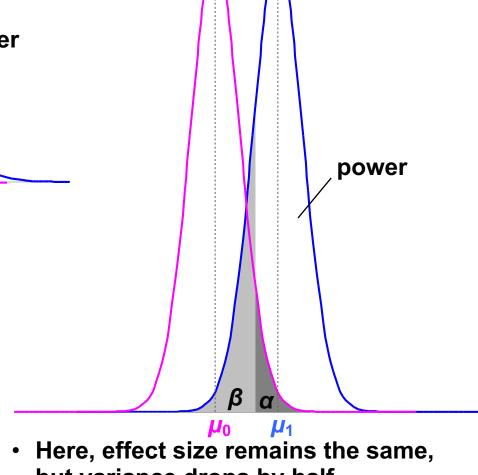


power

# **Increasing Power by Decreasing Noise**



- Decreasing experimental noise:
  - Decreases variance
  - Increases power
  - Decreases type II error
  - $-\alpha$  and type I error stay the same
- More careful experimental results give lower noise.



but variance drops by half.

#### **Using Power**

• Need  $\alpha$ , effect size, and sample size for power:

power = 
$$f(\alpha, |\mu_0 - \mu_1|, N)$$

- Problem for VR / AR:
  - Effect size  $|\mu_0 \mu_1|$  hard to know in our field
    - Population parameters estimated from prior studies
    - But our field is so new, not many prior studies
  - Can find effect sizes in more mature fields
- Post-hoc power analysis:

effect size = 
$$|X_0 - X_1|$$

- Then, calculate power for experiment
- But this makes statisticians grumble (e.g. [Howell 2002] [Cohen 1988])
- Same information as p value

#### Other Uses for Power

1. Number samples needed for certain power level:

$$N = f(\text{ power}, \alpha, |\mu_0 - \mu_1| \text{ or } |X_0 - X_1|)$$

- Number extra samples needed for more powerful result
- Gives "rational basis" for deciding N
- Cohen [1988] recommends  $\alpha$  = 0.05, power = 0.80
- 2. Effect size that will be detectable:

$$|\mu_0 - \mu_1| = f(N, power, \alpha)$$

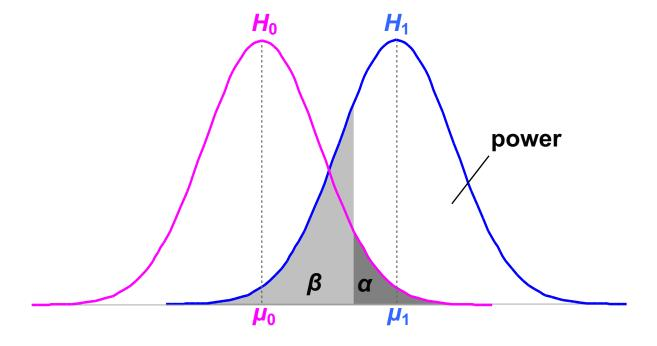
3. Significance level needed:

$$\alpha = f(|\mu_0 - \mu_1|) \text{ or } |X_0 - X_1|, N, \text{ power })$$

(1) is the most common power usage

#### **Arguing the Null Hypothesis**

- Cannot directly argue  $H_0$ :  $\mu_s \mu_m = 0$ . But we can argue that  $|\mu_0 - \mu_1| < d$ .
  - Thus, we have bound our effect size by d.
  - If d is small, effectively argued null hypothesis.
  - Cohen recommends  $\alpha$  = 0.05, power = 0.20



# Reproducibility Project: Psychology

- The Replication Crisis
- Reproducibility and Inferential Statistics
  - Hypothesis Testing
  - Power, Effect Size, p-value
- Reproducibility Project: Psychology
- What Does it Mean?
- What Should We Do?
- The Replication Crisis in Other Fields

# Reproducibility Project: Psychology

Sponsor	<b>%Replicated</b>	<b>Number Replicated</b>
Bayer	21%	14/67
Amgen	11%	6/53
National Institute for Neurological Disorders and Stroke	8%	1/12
ALS Therapy Development Institute	0%	0/47
Reproducibility Project: Psychology	36%	35/97

# Reproducibility Project: Psychology

- Begun by Brian Nosek, University of Virginia, 2011
- Replicated 100 published studies
- Recruited very large team
  - Final paper has 270 coauthors
- Which studies to replicate?
  - Goal: minimize selection bias
  - Goal: maximize generalizability
- Published sampling frame and selection criteria



# Sampling frame and selection criteria

- Covered 3 leading journals
  - Psychological Science
  - Journal of Personality and Social Psychology
  - Journal of Experimental Psychology: Learning, Memory, and Cognition
- First 20 articles in each journal, then 10 more; begin with first 2008 issue
- Replicate last study in article (unless infeasible); 84% were last study
- Result must be a single inference test, usually t-test, F-test, r correlation
- If available, use original materials
- Seek design feedback from original authors
- Enough participants for high statistical power  $(1 \theta \text{ (power)} \ge 0.80)$

#### **Article selection results**

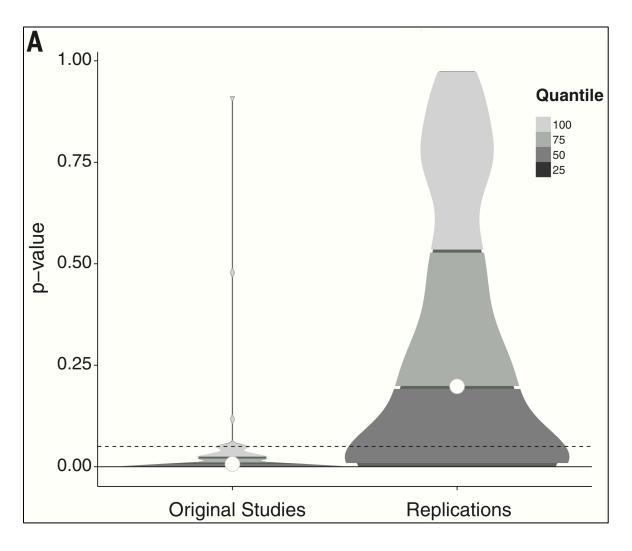
- 488 articles in 2008 issues of the 3 journals
- 158 available for replication
- 113 replications selected
- 100 completed by deadline

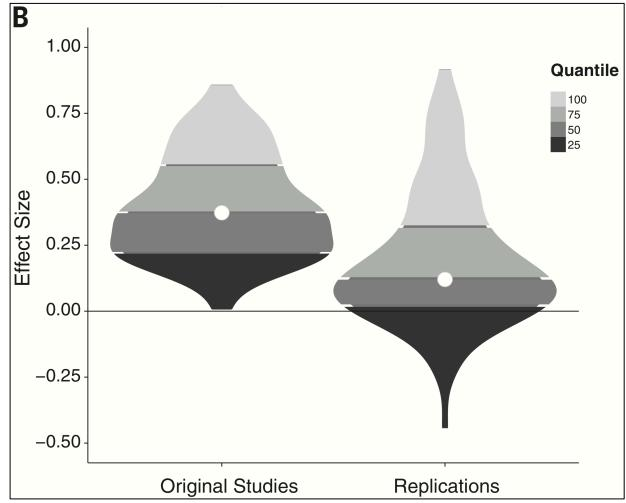
# Data collection and processing

- How to measure a replication?
- How to quantify a series of replications?
- Each experiment analyzed with standard R packages
- Each analysis performed independently by 2<sup>nd</sup> team

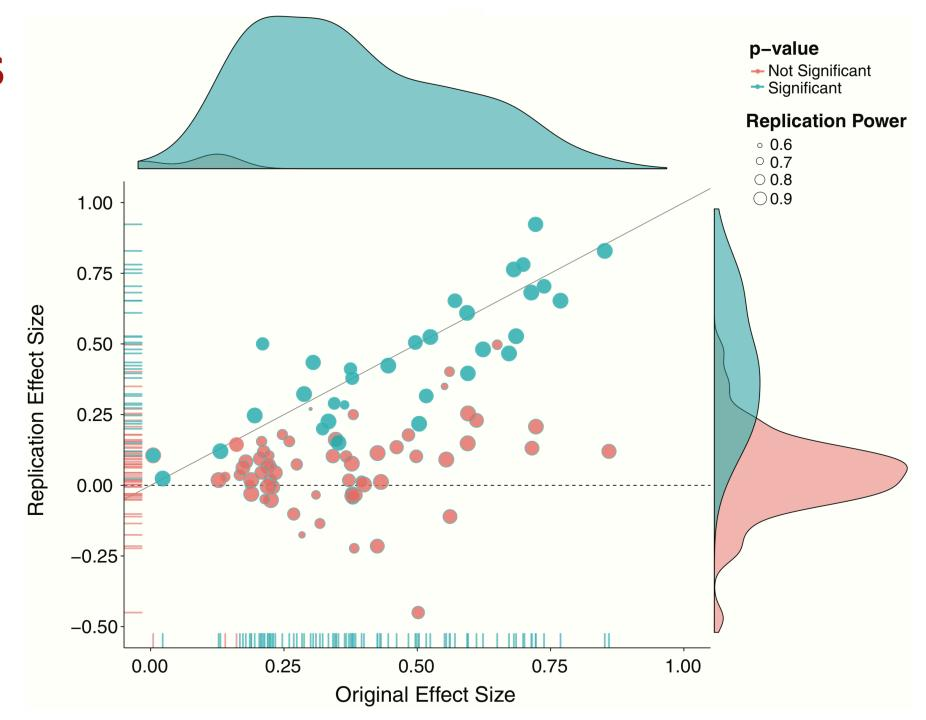
Original Study Result Characteristics	Replication Study Result Characteristics
p value	p value
effect size	effect size
df or sample size	df or sample size
result importance rating	power
result surprisingness rating	replication challenge rating
experience, expertise rating of original team	experience, expertise rating of replicating team
	replication quality rating

#### Results





#### Results



## **Results** by %Replicated ( $p \le 0.05$ )

Initial strength of evidence predicts replication success

Original Strength of Evidence	%Replicated ( $p \le 0.05$ )	Number Replicated
<i>p</i> ≤ 0.001	63%	20/32
<i>p</i> ≤ 0.02	41%	26/63
$0.02 \le p \le 0.04$	26%	6/23
0.04 ≤ <i>p</i>	18%	2/11

Cognitive psychology more successful than social psychology

Sub-Discipline	%Replicated ( <i>p</i> ≤ 0.05)	Number Replicated	
Cognitive Psychology	50%	21/42	
Social Psychology	25%	14/55	

- Weaker original effects in social psychology
- More within-subject, repeated measures designs in cognitive psychology

## **Results** by %Replicated ( $p \le 0.05$ )

Main effects more successful than interactions

Effect Type	%Replicated ( <i>p</i> ≤ 0.05)	Number Replicated	
Main Effect	47%	23/49	
Interaction Effect	22%	8/37	

## **Results** by Correlation with replications ( $p \le 0.05$ , original direction)

- Surprising effects were less reproducible (r = -0.244)
- Challenging experiments less reproducible (r = -0.219)
- Original result importance had little effect (r = -0.105)
- Team experience and expertise had almost no effect
  - Original (r = -0.072); Replication (r = -0.096)
- Replication quality had almost no effect (r = -0.069)
- Larger original effect sizes were more reproducible (r = 0.304)
- Larger replication effect sizes were more reproducible (r = 0.731)
- More powerful replications were more reproducible (r = 0.731)

## Summary

- Even though the replications:
  - Used materials from original authors
  - Were reviewed in advance for methodological fidelity
  - Had high statistical power to measure original effect size
    - > replications produced weaker evidence for original findings
- The strength of initial evidence (p value, effect size)
  - > predicted replication success
- The characteristics of the teams, and the original finding
  - → no impact on replication success

## Why so few replications?

- Publication, selection, reporting biases
  - → effect sizes of original studies inflated
- Replications
  - All results reported
    - → no publication bias
  - All confirmatory tests based on pre-analysis plans
    - → no selection, reporting bias
  - Lack of biases likely big part of the reason

## What Does it Mean?

- The Replication Crisis
- Reproducibility and Inferential Statistics
  - Hypothesis Testing
  - Power, Effect Size, p-value
- Reproducibility Project: Psychology
- What Does it Mean?
- What Should We Do?
- The Replication Crisis in Other Fields

## Reasons for Irreproducibility

- A study finds A, but the replication study does not find A. Why?
  - 1. The original study is wrong
  - 2. The replication study is wrong
  - 3. Both original and replication study are correct

- → A is not true
- $\rightarrow$  A is true
- → A could be true or false

How could #3 be the case?








## Reasons for Irreproducibility

- First impressions are often false
- Can be hard to detect difference between real result and noise
- If enough hypothesis tests are conducted, can usually find something
  - Can be controlled by adjusting familywise α level [Howell 2002, ch 12]
- Incentive structure of science does not maximize yield of true results
  - Incentives result in many exploratory studies
  - True for every field of science
- If a finding is spurious, won't find evidence until replication is attempted



## **Considering Reproducibility**

- A study finds A, and the replication study finds A.
   What does this mean?
  - → A is a reliable finding
- What about theoretical explanation for A?
  - → Explanation might still be wrong

- Understanding the reasons for A requires multiple investigations
  - Provide converging support for the true theory
  - Rule out alternative, false theories







## **How Many Studies Should Be Reproducible?**

- Is 36% reproducibility too small?
- What would 100% reproducibility mean?
- Progress requires both
  - Exploratory studies: innovative, new ideas
  - Confirmatory studies: replications
- Innovation points out ideas that are possible
- Replication points out ideas that are likely
  - → Progress requires both
- Scientific incentives—funding, publication, awards, advancement—should be tuned to encourage an optimal balance, in a collective effort of discovery

## What Should We Do?

- The Replication Crisis
- Reproducibility and Inferential Statistics
  - Hypothesis Testing
  - Power, Effect Size, p-value
- Reproducibility Project: Psychology
- What Does it Mean?
- What Should We Do?
- The Replication Crisis in Other Fields

## Value (Accept) Replication Studies

- Value confirmation (replication) studies
- Value exploratory studies
  - → Value studies that are well done, regardless of type or results
- Requires changing our incentive system
- Less emphasis on surprise
  - "...but rather a reduction in the available cues, which makes the reduced performance not terribly surprising."
  - "...this experiment tells us something important about depth perception in AR, most of which isn't especially surprising, it is not clear that this will help very much..."
  - "It is not entirely surprising that participants became more accurate in 'feedback' condition..."

## Recommendations

- Value (accept) replication studies
  - If accepted, they will come
- Pre-register research plans
  - Before collecting data, create detailed, written plan:
    - hypothesis, methods, analysis
  - Removes possibility of p-hacking
  - Even better: publically pre-register the plan
    - e.g., Center for Open Science (<a href="https://cos.io">https://cos.io/prereg/">https://cos.io/prereg/</a>)
- Run larger studies
  - more participants == more experimental power
  - BUT: more expensive

## Recommendations

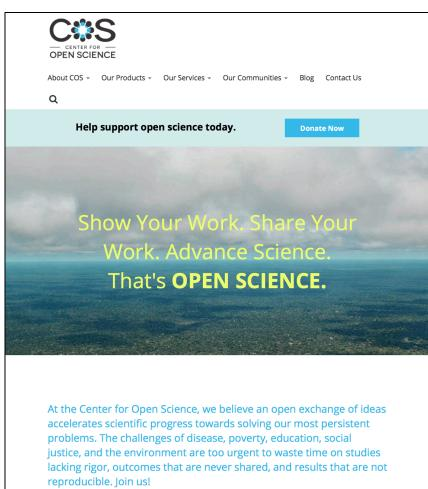
- Describe methods in more detail → easier replication
  - Problem in our field: limited pages
  - Solutions:
    - Additional details in supplementary material, or in associated thesis / dissertation
    - We could adopt longer page limits
    - Main paper in bigger font, methods in smaller font (e.g., Nature)
- Upload materials to open repositories 

   easier replication
  - Data, materials, code
    - Center for Open Science (<a href="https://cos.io">https://cos.io</a>)
    - IEEE DataPort (https://ieee-dataport.org), IEEE Code Ocean (https://codeocean.com)
    - arXiv, many other preprint servers
    - Other repositories...

## **Conclusion: Reasons for Optimism**

 Current zeitgeist among journals, funders, scientists: paying more attention to replication, statistical power, p-hacking, etc.

- In Psychology:
  - Journals have begun publishing pre-registered studies
  - Scientists from many labs have collaboratively replicated earlier studies
- Center for Open Science:
  - Established 2013
  - Developing standards for transparency and openness
  - Channeling 1M USD to pre-registration challenge



## What Should We Do?

- The Replication Crisis
- Reproducibility and Inferential Statistics
  - Hypothesis Testing
  - Power, Effect Size, p-value
- Reproducibility Project: Psychology
- What Does it Mean?
- What Should We Do?
- The Replication Crisis in Other Fields

## References

- [Cohen 1994] J Cohen, "The Earth is Round (p < .05)", American Psychologist, 49(12), pages 997–1003.
- [Cohen 1988] J Cohen, Statistical Power Analysis for the Behavioral Sciences, 2<sup>nd</sup> edition, Lawrence Erlbaum Associates, Hillsdale, NJ, 1988.
- [Economist 2013] "Unreliable Research: Trouble at the Lab", *The Economist*, 18 Oct 2013.
- [Freedman 2010] Freedman, D. H., "Lies, Damned Lies, and Medical Science: Dr. John Ioannidis Exposes the Bad Science of Colleagues", *The Atlantic*, Nov 2010.
- [Groby 2016] Gobry, P.-E., "Big Science is Broken", The Week, 18 April 2016.
- [Hen Thom 2017] Henderson, D., Thomson, K., "What Makes Science True?", NOVA Video Short, 1 Jan 2017.

  http://www.phs.org/wgbh/nova/body/reproduce-science.html
  - http://www.pbs.org/wgbh/nova/body/reproduce-science.html
- [loannidis 2005] Ioannidis, J. P. A., "Why Most Published Research Findings Are False", *PLOS Medicine*, 2(8), e124., 2005. http://doi.org/10.1371/journal.pmed.0020124
- [Howell 2002] DC Howell, *Statistical Methods for Psychology*, 5<sup>th</sup> edition, Duxbury, Pacific Grove, CA, 2002.
- [Living Swan et al 2003] MA Livingston, JE Swan II, JL Gabbard, TH Höllerer, D Hix, SJ Julier, Y Baillot, D Brown, "Resolving Multiple Occluded Layers in Augmented Reality", The 2nd International Symposium on Mixed and Augmented Reality (ISMAR), 56–65, 2003.

- [OSC 2015] Open Science Collaboration, "Estimating the Reproducibility of Psychological Science", *Science*, 349(6251), 2015, DOI: 10.1126/science.aac4716
- [OSC 2012] Open Science Collaboration, "An Open, Large-Scale, Collaborative Effort to Estimate the Reproducibility of Psychological Science", *Perspectives on Psychological Science*, 7(6), 657–660, 2012. http://doi.org/10.1177/1745691612462588
- [Prinz et al. 2011] Prinz, F., Schlange, T., & Asadullah, K., "Believe it or not: How much can we rely on published data on potential drug targets?", Nature Reviews Drug Discovery, 10(9), 712–712, 2011. http://doi.org/10.1038/nrd3439-c1
- [Rehman 2013] Rehman, J., "Cancer research in crisis: Are the drugs we count on based on bad science?", Salon, 1 Sep 2013.
- [Swan et al 2003] JE Swan II, JL Gabbard, D Hix, RS Schulman, KP Kim, "A Comparative Study of User Performance in a Map-Based Virtual Environment", Technical Papers, *IEEE Virtual Reality*, 259–266, 2003.
- [Young 2016] Young, E. (2016, March 4). "Psychology's Replication Crisis Can't Be Wished Away", *The Atlantic*, 4 Mar 2016.
- [Young 2015] Young, E., "How Reliable Are Psychology Studies?: Brian Nosek's Reproducibility Project Finds Many Psychology Studies Unreliable", *The Atlantic*, 25 Aug 2015.

#### **Tutorial 6:**

## The Replication Crisis in Empirical Science: Implications for Human Subject Research in Mixed Reality

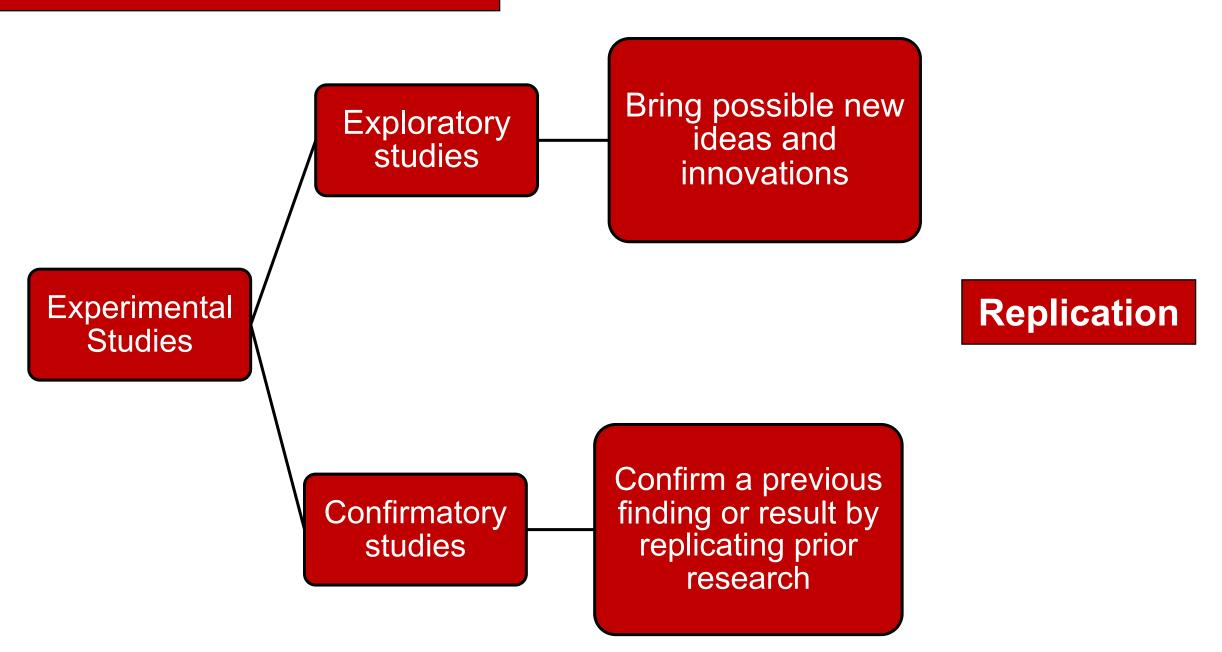
### **Mohammed Safayet Arefin**

Ph.D. Student
Computer Science and Engineering
Mississippi State University, USA.





#### **Studies in Empirical Research**



#### What is Replication?

According to common understanding,

"Replication is repeating a previous study's procedure and observing whether the prior finding recurs."

This definition is **intuitive**, **easy to apply**, and **incomplete**.

☐ Replication is a study for which any outcome would be considered diagnostic evidence about a claim from prior research.

#### Successful

Successful replication provides evidence of generalizability across the conditions that inevitably differ from the original study

#### Unsuccessful

Unsuccessful replication indicates that the reliability of the finding may be more constrained than recognized previously.

[Nosek and Errington 2020]

#### File drawer problem

- A bias toward publishing successful research (i.e., significant results).
- Unsuccessful replications could be stored away in someone's file drawer!

[Rosenthal 1979]

### Replication in Empirical Research

#### Goals:

- Verify
- Validate
- Generalizes
- Establishes

the prior theories, hypotheses, models and findings in the research community.

## **Replication Typologies**

#### **Replication Typologies**

#### **Replications Types in Experimental Disciplines**

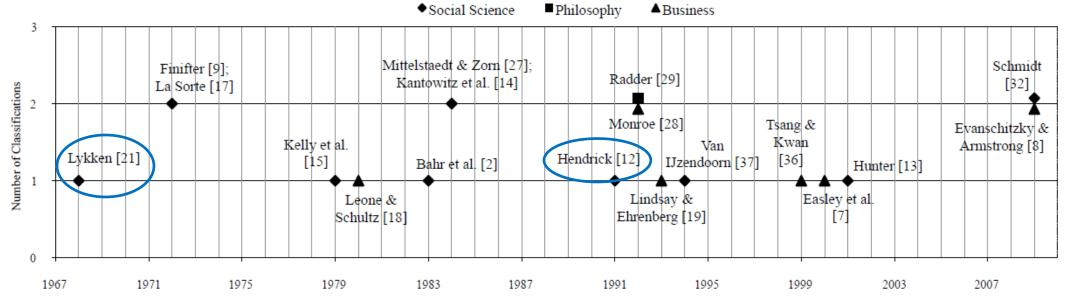
- Replication types rely on the research disciplines.
- No general replication classification.

Omar S. Gómez Universidad Politécnica de Madrid Boadilla del Monte 28660 Madrid, Spain ogomez@ieee.org Natalia Juristo Universidad Politécnica de Madrid Boadilla del Monte 28660 Madrid, Spain natalia@fi.upm.es Sira Vegas Universidad Politécnica de Madrid Boadilla del Monte 28660 Madrid, Spain svegas@fi.upm.es

- ☐ Selected 18 replication classifications.
- ☐ Altogether the classifications contain a total of 79 replication types.
- ☐ These classifications belong to the fields of

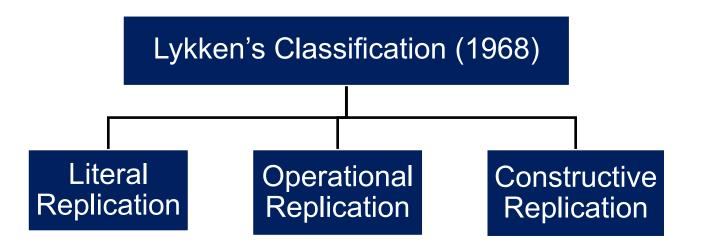
#### Most often cited classification

Social Science (61%), Business (33%) and Philosophy (6%).



Classification Chronology [Gomez, Juristo and Vegas 2010]

#### Replication Types



#### **Literal Replication:**

- It involves exact duplication of the original investigator's sampling procedure, experimental conditions, measuring techniques, and methods of analysis.
- Asking the original investigator to simply run more subjects.

#### **Operational Replication:**

• To test whether the original investigator's "experimental recipe"—will in other hands produce the results that he obtained.

#### **Constructive Replication:**

 Replicator formulate his own methods of sampling, measurement, and data analysis to test the empirical "fact" which the original author would claim to have established

[Lykken 1968]

# Replication Types Hendrick's Classification (1990) Strict Replication Replication Replication Replication

#### **Strict Replication:**

- Aims to replicating the original study as exactly as possible, focusing on the experimental procedure and contextual variables.
- It highly matches the literal replication!

#### **Partial Replication:**

- Some changes (deletion or addition) in part of the experimental variables, while other parts are duplicated as in the original research.
- It is very similar to the operational replication!

#### **Conceptual Replication:**

- Use different methods to test the same research question and earlier findings of the prior study.
- It is very similar to the constructive replication!

[Hendrick 1990]

## **Replication Studies in HCI**

## Is Once Enough? On the Extent and Content of Replications in Human-Computer Interaction

Kasper Hornbæk<sup>1</sup>, Søren S. Sander<sup>1</sup>, Javier Bargas-Avila<sup>2</sup>, Jakob Grue Simonsen<sup>1</sup>

<sup>1</sup>Computer Science, University of Copenhagen, Songle/YouTube, User Experience Research Njalsgade 128, DK-2300 Copenhagen, Denmark CH-8002 Zürich, Switzerland kash@diku.dk, s.s.sander@mail.dk, javier.bargas@me.com, simonsen@diku.dk

All full papers from the years 2008 to 2010 of a key conference on human-computer interaction and three highly-ranked journals.

#### Certain criteria for eligibility

- Be empirical.
- Include only quantitative data.
- Report an experiment
- Study human interaction with user interfaces

#### What Counts as a Replication?

An attempt to *confirm, expand, or generalize* an earlier study's findings.

Publication outlet	Papers	Eligible	%
ACM Conference on Human Factors in Computing Systems (CHI)	590	265	62
ACM Transactions on Computer- Human Interaction (TOCHI)	63	28	6
Human-Computer Interaction (HCI)	32	22	5
International Journal of Human- Computer Studies (IJHCS)	206	114	27
Total	891	429	100

Table 1. Publications browsed for replications (2008-2010).

Туре	N	%
Replication	28	7
Strict	3	1
Partial	8	2
Conceptual	17	4
Multiple studies	150	35
Related experiments	67	16
Number comparison	parison 6	
Eligible papers	429	100

Туре	N	%
Replication	28	7
Strict	3	1
Partial	8	2
Conceptual	17	4
Multiple studies	150	35
Related experiments	67	16
Number comparison	6	1
Eligible papers	429	100

#### 28 replication papers

- 6.5% of the eligible papers
- 3.1% of the full sample

#### Are earlier findings confirmed?

- 14 papers (50%) performed successful replication
- 3 papers fail to replicate findings
- 4 papers are undefined

#### Whose work is replicated?

- 22 studies replicate the work of other researchers
- 2 studies replicate their own work

#### What do authors' of replications think?

- 13 reported that while their work contained replication.
- Their main goal was not to replicate an original study.
- They emphasized that their main goal was to research new/additional topics and extend the original work.

#### Is replication important for HCI?

## Usability Evaluation Considered Harmful (Some of the Time)

#### Saul Greenberg

Department of Computer Science University of Calgary Calgary, Alberta, T2N 1N4, Canada saul.greenberg@ucalgary.ca

#### Bill Buxton

Principle Researcher Microsoft Research Redmond, WA, USA bibuxton@microsoft.com

#### [Greenberg and Buxton 2008]

## RepliCHI – CHI Should be Replicating and Validating Results More: Discuss

#### Max L. Wilson

FIT Lab Swansea University Swansea, UK m.l.wilson@swansea.ac.uk

#### Wendy Mackay

INRIA and Stanford University LRI, Bâtiment 490 Université de Paris-Sud 91405 ORSAY FRANCE mackay@lri.fr

#### Confirmed Panelists:

Ed Chi PARC

Strength: CHI2012 Organizer

Michael Bernstein

Strength: Systems + Our Future Strength: Science Background

#### Abstract

The replication of research findings is a cornerstone of good science. Replication confirms results, strengthens research, and makes sure progress is based on solid foundations, CHI, however, rewards novelty and is focused on new results. As a community, therefore, we do not value, facilitate, or reward replication in research, and often take the significant results of a single user study on 20 users to be true. This panel will address the issues surrounding replication in our community, and discuss: a) how much of our broad diverse discipline is 'science', b) how, if at all, we currently see replication of research in our community, c) whether we should place more emphasis on replication in some form, and d) how that should look in our community. The aim of the panel is to make a proposal to future CHI organizers (2 are on the panel) for how we should facilitate replication in the future.

#### Kevwords

HCI, Research, Science, Replication

#### **ACM Classification Keywords**

H5.2. User Interfaces: Evaluation/methodology.

#### General Terms

Experimentation, Reliability, Verification

#### Christian Greiffenhagen

Loughborough University c.greiffenhagen@lboro.ac.uk

#### Stuart Reeves

University of Nottingham stuart@tropic.org.uk

#### Abstract

Replication is emerging as a key concern within subsections of the HCI community. In this paper, we explore the relevance of science and technology studies (STS), which has addressed replication in various ways. Informed by this literature, we examine HCI's current relationship to replication and provide a set of recommendations and points of clarification that a replication agenda in HCI should concern itself with.

[Christian and Reeves 2013]

#### RepliCHI 2013

#### The CHI2013 Workshop on the Replication of HCI Research

Proceedings of the CHI2013 Workshop on the Replication of HCI Research

Paris, France, April 27-28, 2013.

#### Edited by

Max L. Wilson \*
Ed H. Chi \*\*
David Coyle \*\*\*
Paul Resnick \*\*\*\*

- \* University of Nottingham, Nottingham, UK
- \*\* Google, Inc., CA, USA
- \*\*\* University of Bristol, Bristol, UK
  \*\*\*\* University of Michigan, MI, USA

Copyright is held by the author/owner(s).

CHI 2011, May 7-12, 2011, Vancouver, BC, Canada.

ACM 978-1-4503-0268-5/11/05.

Dan Russel

Harold Thimbleby

FIT Lab. Swansea University

Strength: Industry + Anthropology

Google

[Wilson, Mackay, Chi, Bernstein, Russell, and Thimbleby 2011]

[Link: http://ceur-ws.org/Vol-976/]

## Replication Studies in Human Factors Research

## An Investigation of the Prevalence of Replication Research in Human Factors

Keith S. Jones, Paul L. Derby, and Elizabeth A. Schmidlin, Texas Tech University, Lubbock, Texas

#### **HUMAN FACTORS**

Vol. 52, No. 5, October 2010, pp. 586-595.

DOI: 10.1177/0018720810384394.

Copyright © 2010, Human Factors and Ergonomics Society.

#### Method

#### Parent articles:

1991 issues of the journal *Human Factors*.

8 articles were selected

#### **Child articles:**

 articles that cited the parent articles between 1991 and September 2006.

☐ Compared each child article against parent article to determine whether the child article replicated its

parent article. Nonempirical child articles were omitted.

Were human factors studies replicated?

Yes!

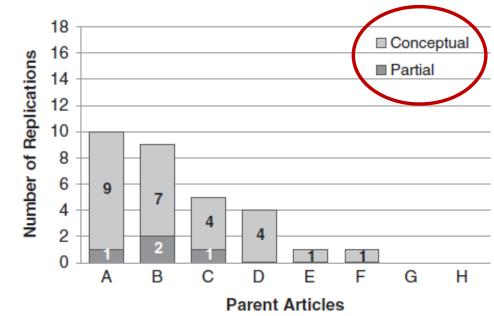
Number of replications: 30

How frequently were studies replicated?

0 to 10 times (M = 3.75, SE = 1.41).

Were the replications successful?

- 28 (93%) were successful replications
- 2 unsuccessful replications



#### Any variation of the word replication (e.g., replicate, replicated)?

- 6 of the 30 replications (20%) included the words replication or replicated within the text of the article.
- 24 replications (80%) did not include any language about replication.
- Authors may not have known that their research was a replication or may not have considered their research to be a replication.

#### Who conducted the replications?

- 11 of the 30 replications (37%) were conducted by original author(s) or coauthor(s).
- Other authors conducted 19 of the 30 total replications (63%).

Parent Article	Partial		Conceptual		
	Same Author(s)	Different Author(s)	Same Author(s)	Different Author(s)	n
A	1	0	5	4	10
В	1	1	2	5	9
С	1	0	1	3	5
D	0	0	0	4	4
E	0	0	0	1	1
F	0	0	0	1	1
G	0	0	0	0	0
Н	0	0	0	0	0
n	3		8	18	

#### **Key Points:**

- Replications exist within the human factor's literature.
- Exact replications are rare, whereas conceptual and partial replications are more prevalent.
- Replications are not always labeled as replications, so it can be difficult to identify them.

[Jones, Derby, & Schmidlin 2010]

## **Interesting fact!**

- Exact replications are rare, whereas conceptual and partial replications are more common.
  - Authors of replications rarely identified their research as replications.

## Replication Studies in Augmented and Virtual Reality

To our knowledge,

No research paper has systematically investigated replications in AR/VR.

Therefore, we do not know:

- (a) the extent of replications in AR/VR
- (b) the content of those replications.

Challenge: Identify the replication work!

Replications are not always labeled as replications.

## Replication Studies in Augmented and Virtual Reality

**Contribution from Our Current Research** 

#### Replication Work

 Joseph L. Gabbard, Divya Gupta Mehra, and J. Edward Swan II. Effects of AR Display Context Switching and Focal Distance Switching on Human Performance. IEEE Transactions on Visualization and Computer Graphics, 25(6):2228–2241, May 2018. DOI: 10.1109/TVCG.2018.2832633.



#### Partial Replication

#### Same Experimental

- Task
- Procedure
- Variables (Independent and dependent)

#### **Deliberate Modification:**

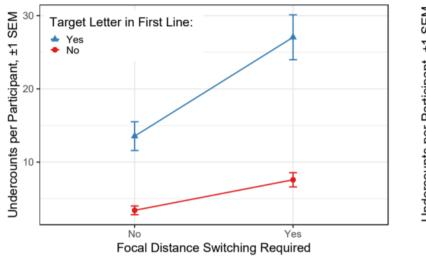
- Different AR displays
- Complete experimental design

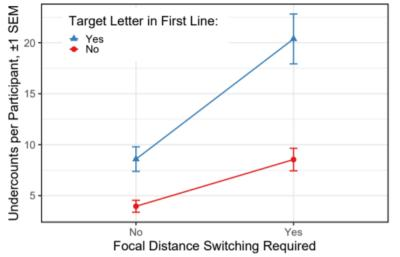


Mohammed Safayet Arefin, Nate Phillips, Alexander Plopski, Joseph L. Gabbard, and J. Edward Swan II. Impact of AR Display Context Switching and Focal Distance Switching on Human Performance: Replication on an AR Haploscope. In Abstracts and Workshops Proceedings, IEEE Conference on Virtual Reality and 3D User Interfaces (IEEE VR 2020), IEEE Computer Society, March 2020. DOI: 10.1109/VRW50115.2020.00137

#### Replication Results

- Successfully replicate experiment of Gabbard, Mehra and Swan II (2018).
  - ☐ Context switching and focal distance switching have **significant impact on user performance and eye-fatigue**
  - □ Context switching and focal distance switching are **general optical see-through AR user interface design issues**.





(a) Data from Gabbard et al. [2]; 24 participants.

(b) Data collected from AR haploscope (Figure 1); 24 participants.

☐ The results are consistent with the hypothesis that these findings broadly generalize to optical seethrough AR user interfaces.

#### References

- Nosek, B. A., & Errington, T. M. (2020). What is replication?. PLoS biology, 18(3). https://doi.org/10.1371/journal.pbio.3000691
- Omar S. Gómez, Natalia Juristo, and Sira Vegas. 2010. Replications types in experimental disciplines. In Proceedings of the 2010 ACM-IEEE International Symposium on Empirical Software Engineering and Measurement (ESEM '10). Association for Computing Machinery, New York, NY, USA, Article 3, 1–10. DOI: https://doi.org/10.1145/1852786.1852790
- Hendrick, C. (1990). Replications, strict replications, and conceptual replications: Are they important? *Journal of Social Behavior & Personality, 5*(4), 41–49.
- Lykken, D. T. (1968). Statistical significance in psychological research. *Psychological Bulletin*, 70(3, Pt.1), 151–159. https://doi.org/10.1037/h0026141
- Kasper Hornbæk, Søren S. Sander, Javier Andrés Bargas-Avila, and Jakob Grue Simonsen. 2014. Is once enough? on the extent
  and content of replications in human-computer interaction. In Proceedings of the SIGCHI Conference on Human Factors in
  Computing Systems (CHI '14). Association for Computing Machinery, New York, NY, USA, 3523–3532. DOI:
  https://doi.org/10.1145/2556288.2557004
- Max L. Wilson, Wendy Mackay, Ed Chi, Michael Bernstein, Dan Russell, and Harold Thimbleby. 2011. RepliCHI CHI should be replicating and validating results more: discuss. In CHI '11 Extended Abstracts on Human Factors in Computing Systems (CHI EA '11). Association for Computing Machinery, New York, NY, USA, 463–466. DOI: <a href="https://doi.org/10.1145/1979742.1979491">https://doi.org/10.1145/1979742.1979491</a>
- Christian Greiffenhagen, Stuart Reeves. 2013. Is replication important for HCI? In workshop on replication in HCI (RepliCHI), SIGCHI Conference on Human Factors in Computing Systems (CHI), Paris, France.
- Saul Greenberg and Bill Buxton. 2008. Usability evaluation considered harmful (some of the time). In Proceedings of the SIGCHI Conference on Human Factors in Computing Systems (CHI '08). Association for Computing Machinery, New York, NY, USA, 111–120. DOI: https://doi.org/10.1145/1357054.1357074
- Jones, K. S., Derby, P. L., & Schmidlin, E. A. (2010). An investigation of the prevalence of replication research in human factors.
   Human factors, 52(5), 586–595. <a href="https://doi.org/10.1177/0018720810384394">https://doi.org/10.1177/0018720810384394</a>.
- Rosenthal, R. (1979). The file drawer problem and tolerance for null results. Psychological Bulletin, 86, 638–641.

## **Contact Information**

#### J. Edward Swan II

**Professor**, Department of Computer Science and Engineering

Faculty, Center for Advanced Vehicular Systems

Research Fellow, Social Science Research Center

**Mississippi State University** 

swan@acm.org

+1-662-325-7507

#### **Mohammed Safayet Arefin**

**PhD Student**, Department of Computer Science and Engineering

**Mississippi State University** 

arefin@acm.org

+1-662-497-6031

#### **Slide Location:**

web.cse.msstate.edu/~swan/teaching/tutorials/Swan-ISMAR2020-Tutorial-Replication-Crisis.pdf



# The Replication Crisis in Empirical Science: Implications for Human Subject Research in Mixed Reality

## J. Edward Swan II, Mohammed Safayet Arefin

Mississippi State University

Monday, 9 November 2020